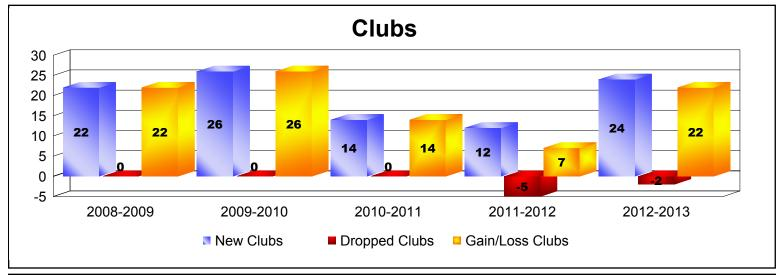
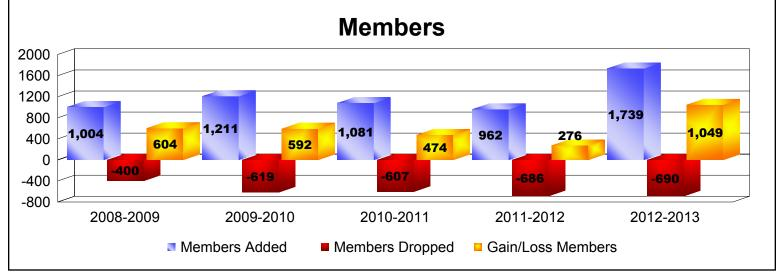
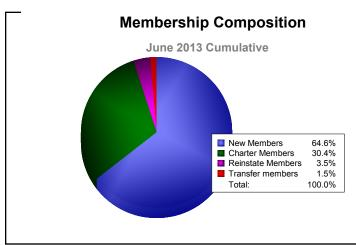
District 316 D

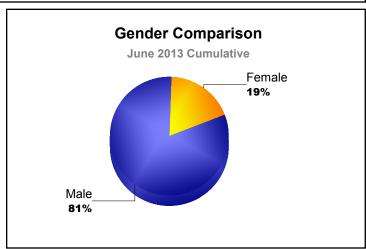
As of June 2013 Cumulative

Year	New Clubs	Dropped Clubs	Gain/ Loss Clubs	New Members	Charter Members	Reinstate Members	Transfer Members	Total Member Added	Total Members Dropped	Gain/ Loss Members
2008-2009	22	0	22	434	523	45	2	1004	-400	604
2009-2010	26	0	26	500	536	162	13	1211	-619	592
2010-2011	14	0	14	714	294	55	18	1081	-607	474
2011-2012	12	-5	7	567	251	136	8	962	-686	276
2012-2013	24	-2	22	1123	529	61	26	1739	-690	1049
Average	20	-1	18	668	427	92	13	1199	-600	599









MBR0065 Page 1 of 1 9/12/2013 11:19:22AM